


Developing Good Technique

Home activities help develop good form or build stamina in a particular skill. When the skill has been mastered on land or in a bathtub, it becomes easier to perform in the water.



Home activities should be performed under adult supervision.



Home Activities

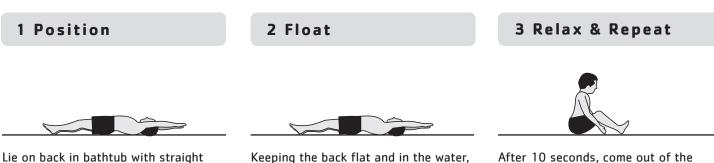
YMCA Swim Lessons

times throughout the course of the

swim lessons session.

Developing Good Technique

Home activities help develop good form or build stamina in a particular skill. When the skill has been mastered on land or in a bathtub, it becomes easier to perform in the water.



float for 10 seconds.

After 10 seconds, come out of the float position. Rest for a few seconds, then repeat the complete activity three times. Do this activity two to three times throughout the course of the swim lessons session.

arms and legs, head tilted slightly back,

looking at ceiling.

the

BACK FLOAT / BODY POSITION

Helpful Tips

During the activity, pay attention to the following:

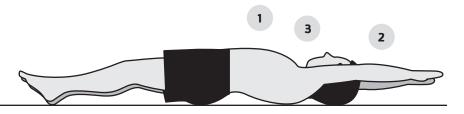
- 1 Are chest and tummy pointed up?
- **2** Are elbows straight?
- 3 Is head tilted slightly back, looking at ceiling?

BACK FLOAT / BODY POSITION

Helpful Tips

During the activity, pay attention to the following:

- 1 Are chest and tummy pointed up?
- **2** Are elbows straight?
- 3 Is head tilted slightly back, looking at ceiling?



Home Activities